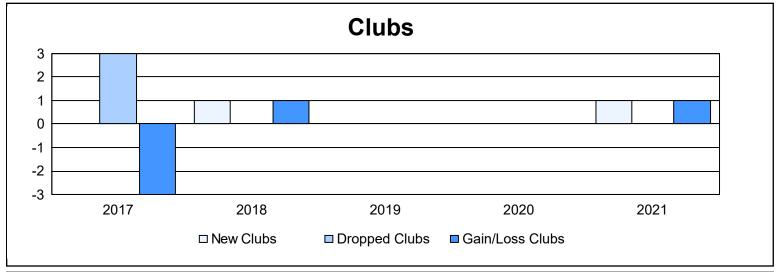
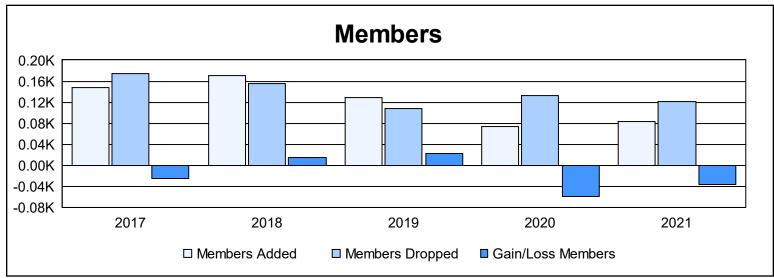
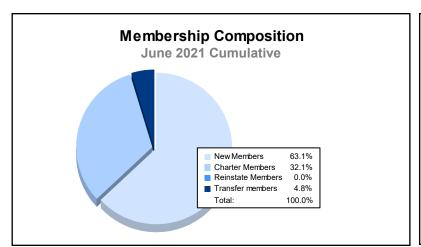
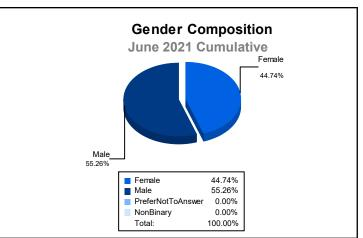
District N 4 As of June 2021 Cumulative

Year	New Clubs	Dropped Clubs	Gain/ Loss Clubs	New Members	Charter Members	Reinstate Members	Transfer Members	Total Member Added	Total Members Dropped	Gain/ Loss Members
2016-2017	0	3	-3	133	1	7	7	148	174	-26
2017-2018	1	0	1	137	25	3	5	170	155	15
2018-2019	0	0	0	123	2	0	4	129	107	22
2019-2020	0	0	0	61	3	3	7	74	133	-59
2020-2021	1	0	1	53	27	0	4	84	121	-37
Average	0	1	0	101	12	3	5	121	138	-17









MBR0065 Page 2 of 2 8/17/2021 9:42:11AM